

GAT MONTHLY MEMBERSHIP PROGRESS REPORT

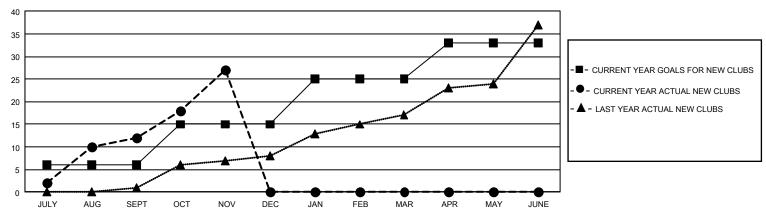
Results as of: 11/30/2020

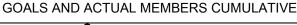
GMT Constitutional Area 8, Group B

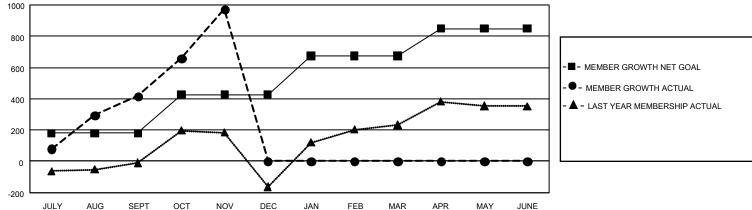
REPORT DOES NOT INCLUDE CLUBS IN UNDISTRICTED AREAS.

Clubs				Members				
	RESULTS FOR	R 2020-2021		RESULTS FOR 2020-2021				
QUARTER	NEW CLUB GOAL	NEW CLUBS	DROPPED CLUBS	QUARTER MEMI	BER GROWTH NET GOAL	MEMBER GROWTH ACTUAL	DROPPED MEMBERS ACTUAL (including transfers)	
JULY/AUG/SEPT	18	12	1	JULY/AUG/SEPT	180	763	311	
OCT/NOV/DEC	27	15	0	OCT/NOV/DEC	247	797	230	
JAN/FEB/MAR	30	0	0	JAN/FEB/MAR	247	0	0	
APR/MAY/JUNE	24	0	0	APR/MAY/JUNE	175	0	0	

GOALS AND ACTUAL NEW CLUBS CUMULATIVE







DROPPED CLUBS: 1		218 CLUBS OF 373 ADDED 1 OR MORE NEW MEMBERS	GENDER DISTRIBUTION MALE 5,437 (58.52%)		
DROPPED MEMBERS			FEMALE	3,854 (41.48%)	
DECEASED	20	CLICK HERE FOR CLIMITI ATIVE	TOTAL FAMILY UNIT MEMBERS		791
CLUB CANCELLED 0 OTHER 521		CLICK HERE FOR CUMULATIVE MEMBERSHIP DATA	FAMILY MEMBERS PAYING HALF DUES		454
TOTAL	541				